## LEGEND & SCHEDULE

Note: Landscape Contractor to confirm plant quantities with Landscape Architect prior to ordering



Betula pendula Silver Birch (Exotic) Pot size: 100Lt *Mature H x S:* 9m x 5m Qty Required: 2 Ulmus parvifolia 'Todd'

Deciduous Trees

Chinese Elm (Exotic) Pot size: 100Lt *Mature H x S:* 12m x 7m Qty Required: 22

Jacaranda mimosifolia Jacaranda (Exotic) Pot size: 100Lt *Mature H x S:* 15m x 7-10m Qty Required: 13

Pyrus 'Chanticleer' Flowering Pear (Exotic) Pot size: 100Lt

*Mature H x S:* 9m x 5m Qty Required: 3 Livistona australia Cabbage Tree Palm (Native) *Pot size:* 300mm *Mature H x S:* 15m x 3m Qty Required: 1

Hedges Viburnum odoratissimum Sweet Viburnum (Exotic) Pot size: 300mm Mature H x S: 3m x 2m Qty Required: 30



Feature Plants Rhaphis excelsa Rhaphis Palm (Exotic) Pot size: 300mm *Mature H x S:* 2m x 1.5m Qty Required: 3

Grasses / Groundcovers Liriope 'Evergreen Giant' Evergreen Giant Lily Turf (Exotic) *Pot size:* 150mm *Mature H x S:* 600mm x 600mm Qty Required: 24 Lomandra 'Tanika' Dwarf Mat Rush (Native) *Pot size:* 150mm

*Mature H x S:* 500mm x 600mm Qty Required: 216 Trachelospermum jasminoides Star Jasmine (Exotic) Pot size: 150mm

*Mature H x S:* 300mm x 1m Qty Required: 30 Poa 'Eskdale' Coastal Tussock Grass (Native) *Pot size:* 150mm *Mature H x S:* 500mm x 500mm Qty Required: 260

## Other Landscape Items



— — — — — Brick garden edging - refer detail Specified turf to graded and drained open areas as indicated - refer detail Paved pedestrian path - refer Architect's detail Masonry planter wall - refer detail



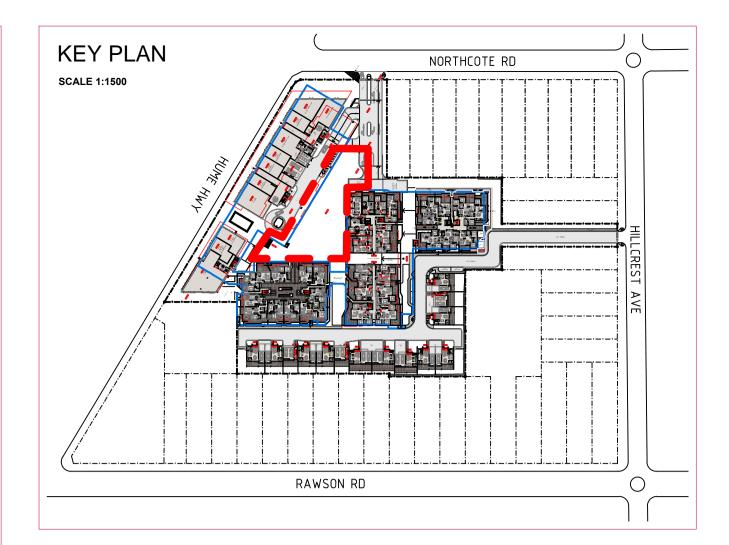
## Sample Image: Timber shelter structure





Sample Image: Picnic table and bench setting

Bar Scale



## PLANT PALETTE

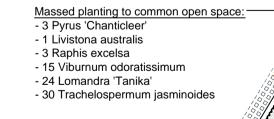








GENERAL NOTE:

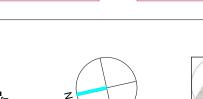




ARCHITEC













	COUNCIL BANKSTOWN CITY	REV	DATE	NOTATION/AMENDMENT	PROJECT:	TITLE:		STATUS:	
		Α	19/09/14	Preliminary concept prepared for review	HUME HWY REDEVELOPMENT	COMMON OPEN SPACE LANDSCAPE PLAN			
		В	20/11/14	Prepared for DA issue					
	CLIENT		27/05/15	Coordinated with revised architectural design and Council's RFI	225-241A HUME HWY, 112 NORTHCOTE			SCALE:	DATE:
	STRAUSS PROPERTY DEVELOPMENTS							1:150 @ A1	MAY 2015
	ARCHITECT	_			RD & 24 HILLCREST AVE	DWG.No:	ISSUE:	DRAWN:	CHECKED:
	PLATINUM DESIGN ARCHITECTS				GREENACRE NSW	LPDA 15 - 43 / 7	С	D.G	R.F

 Roadside planting to common open space:
2 Jacaranda mimosifolia - 16 Lomandra 'Tanika'

- <u>Roadside planting to common open space:</u> - 11 Jacaranda mimosifolia - 88 Lomandra 'Tanika'

- Timber shelter structures

- Electric twin BBQ

Massed planting to include: - 3 Betula pendula

- 12 Raphis excelsa

- 24 Liriope 'Evergreen Giant' - 32 Trachelospermum jasminoides